# Lowell Enclosed Rack - 27"D

### Description:

The LER is an E.I.A. compliant rack (UL Listed, Standard 1678) that offers solid structural support and code compliance to mount and secure 19" wide electronic equipment. Rack is fully welded 16-ga. steel with a 14-ga. steel bottom and reinforced at all load-bearing junctures for strength equivalent to 11-ga. steel. Includes 1-pr. adjustable mounting rails (RRD-series) that can be repositioned along the front-to-rear rail supports. Rails feature a dual-hole pattern and are installed with the tapped (10-32) side in position. They can be field-reversed to access the square punched side for use with cage nuts and 12-24, 6mm or 10-32 screws. Rails are imprinted with easy-to-read rack unit increments. Clearance from rails to flush outside of frame is 1.75" (2.5" from rail to inside of optional surface-mount front door).

#### Features:

- Integral 19" E.I.A. rack rail at top to mount accessories. Use the two steel panels included as shipping stiffeners for flush closure, or order optional fan panels for active cooling.
- Abundant cable lacing points and wire management space:
  - <u>Top</u>: 10U opening and 6" deep rear conduit plane with three knockouts for conduit (2"-1"), two knockouts for conduit (1.5"-1"), plus room to use a Greenlee-style punch for (4") conduit. Six (.5") knockouts for BNC style wireless antenna.
  - Rear: removable combination knockout panels above and below rear door: (.5") knockouts for wireless antennae and compound knockouts for conduit size (.75"-.5") and (1.5"-1").
  - <u>Bottom</u>: 14-gauge steel frame with full-size opening to facilitate floor entry of cable.
- Bottom includes provisions for optional leg levelers, and holes for optional anchor bolts (by others). Bottom will accept optional mobile or stationary platform base. (Order options separately.)
- · Vented side panels.
- · Vented, recessed rear door with key-lock.
- Open front has vents at top and bottom. (Order front door separately; see LFD-series).
- Panel Hardware: PilotPoint™ screws with captive washers.
- Beveled corners, black wrinkle powder epoxy finish.
- · Made in the U.S.A. with 100% certified U.S. steel
- · UL rated to support up to 3150 lbs.

# **Options:** (order separately)

- Front Door: locking front door in solid steel, fully-vented steel or steel frame with smoked Plexiglass insert (see LFD-series).
- Rack Rails: additional rack rails can be ordered to add support to rear of rack-mounted equipment (see RRD-series).









Side panels are vented at top and bottom for passive heat dissipation.

Rack includes recessed rear door with key-lock. Optional front door can be ordered separately (see LFD-series).

## A & E Specifications:

The UL Listed (Standard 1678), E.I.A. compliant equipment rack shall \_. It shall measure 23.06"W x 27"D x be Lowell Model "H with a racking space of \_ rack units. The rack shall be fully welded 16-gauge certified U.S. steel with seamless side-frame construction and 14-ga. steel bottom reinforced at all load-bearing junctures. It shall include vented side panels, vented recessed rear door with keylock, and vents above and below the open front. The rack shall feature one-pair of adjustable mounting rails with a dual-hole pattern (tapped 10-32 on one side, field-reversible to use the square punched holes on the other). Rack top shall include compound knockouts for conduit size (2"-1") and (1.5"-1"), and (.5") knockouts for BNC wireless antennas. It shall have a 10U top opening with integral E.I.A. rack rail to accept optional 19" wide accessories. Two steel panels are included as shipping stiffeners. The open bottom shall include provisions for optional leg levelers and holes for optional anchor bolts (by others). The rear shall have removable knockout panels above and below door including (.5") knockouts for wireless antennas and compound knockouts for conduit size (.75"-.5") and (1.5"-1"). Rack finish shall be black wrinkle powder epoxy.

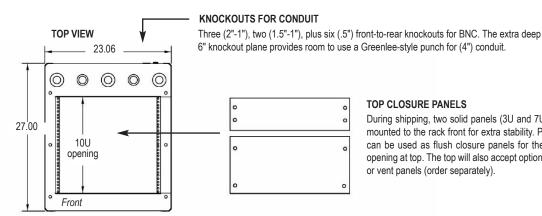
Model No.	Description	Rack Units*	Overall D	Usable D**	Panel Space	Overall H	Overall W
LER-1827	Lowell Enclosed Rack	18	27.00"	24.34"	31.63"	37.63"	23.06"
LER-1827-LRD	Lowell Enclosed Rack Less Rear Door	18	27.00"	24.34"	31.63"	37.63"	23.06"
LER-2127	Lowell Enclosed Rack	21	27.00"	24.34"	36.88"	42.88"	23.06"
LER-2127-LRD	Lowell Enclosed Rack Less Rear Door	21	27.00"	24.34"	36.88"	42.88"	23.06"
LER-2427	Lowell Enclosed Rack	24	27.00"	24.34"	42.13"	48.13"	23.06"
LER-2427-LRD	Lowell Enclosed Rack Less Rear Door	24	27.00"	24.34"	42.13"	48.13"	23.06"
LER-3527	Lowell Enclosed Rack	35	27.00"	24.34"	61.38"	67.38"	23.06"
LER-3527-LRD	Lowell Enclosed Rack Less Rear Door	35	27.00"	24.34"	61.38"	67.38"	23.06"
LER-4027	Lowell Enclosed Rack	40	27.00"	24.34"	70.13"	76.13"	23.06"
LER-4027-LRD	Lowell Enclosed Rack Less Rear Door	40	27.00"	24.34"	70.13"	76.13"	23.06"
LER-4427	Lowell Enclosed Rack	44	27.00"	24.34"	77.13"	83.13"	23.06"
LER-4427-LRD	Lowell Enclosed Rack Less Rear Door	44	27.00"	24.34"	77.13"	83.13"	23.06"

\*One rack unit (RU or U) = 1.75" \*\*Usable depth is the maximum racking depth with front rack rails in fully forward position.



©2012 Lowell Manufacturing Company, 100 Integram Dr., Pacific MO 63069. Phone–800.325.9660 Fax—636.257.6606. Lowell makes every effort to provide accurate information while reserving the right to change specifications and/or improve manufacturing methods without notification. (lowellmfg.com)





## TOP CLOSURE PANELS

During shipping, two solid panels (3U and 7U) are mounted to the rack front for extra stability. Panels can be used as flush closure panels for the 10U opening at top. The top will also accept optional fan or vent panels (order separately).

# FRONT VIEW **OPEN FRONT** Vents above and below opening for front door (front door is optional). 18.32 17.82 Panel Overall equipment clearance Space Height

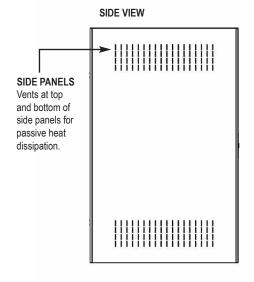
# **REAR VIEW** $\cdot \bigcirc \bigcirc \circ \bigcirc \bigcirc \cdot \bigcirc \circ \bigcirc \circ \bigcirc \circ ) \cdot$ 0 $\bigcirc \circ \bigcirc \circ \bigcirc \circ$

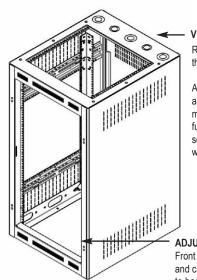
#### REAR KNOCKOUT PANELS

Panels above the recessed rear door have combination knockouts (.5") for wireless antenna, (.75"-.5") and (1.5"-1") for conduit.

Notched vents mount optional rear door fan panel or fan kit (order separately).

Below the rear door one panel has combination knockouts for conduit (.75"-.5") and (1.5"-1"). The other is a blank project panel.





### VENTED REAR DOOR

Rack includes a recessed rear door that's vented at top and bottom.

A fully-vented rear door is available as an option. To order, select rack model "less rear door", then order a fully-vented rear door separatelysee Lowell Rear Door (LRD-series) with "FV" suffix.

ADJUSTABLE RAILS

Front mounting rails are fully adjustable and can be set anywhere along the frontto-back rail supports.

Measurements are shown in inches.

